CATARACTION 25

CADDIE BOOK



JANUARY 18th-19th 2025

CATARACT ACTIVITY CENTRE

APPIN NSW

V2 16-Jan

Proudly presented by





SUMMARY OF CHANGES

- Page 7: Added information regarding warm up area
- Page 7: Added contact details for assistant TD
- Page 8: Added Teeing areas and divisions
- Page 11: Advanced Hole 2 DZ is now at the Intermediate tee





To the following sponsors

TITLE SPONSOR



PRIZE SPONSOR

HQ SPONSOR





HOLE SPONSORS





















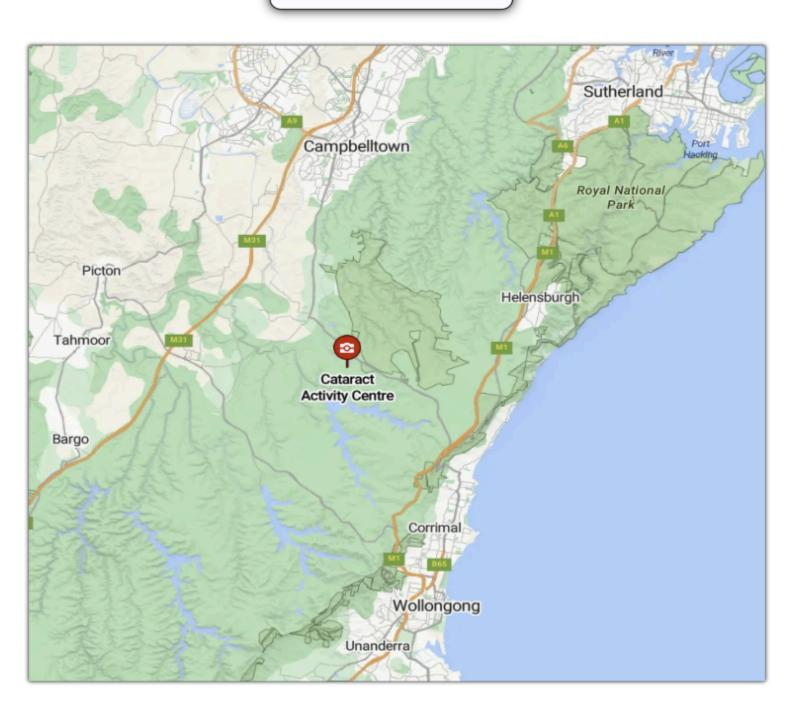






WIZDISC CATARACTION 25

EVENT LOCATION



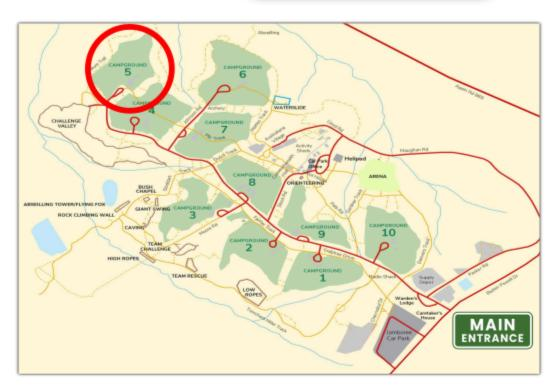
The CATARACT ACTIVITY CENTRE is located at 140 Baden Powell Dr., Appin NSW, approximately 25 minutes from Campbelltown, 30 minutes from Wollongong and 50 minutes south of Sydney.

The nearby historical town of Appin has numerous services including an IGA, fuel stations, pub, cafes, dining and take-away food.

Please be careful along Baden Powell Dr as Wallabies are about.

WIZDISC CATARACTION 25

EVENT LOCATION



The code to enter the park is 847468 # and this will be active from 10am on Friday, January 17th.

Once you enter the park drive all the way to the end to Site 5 and follow the directions to parking and camping which are both right next to **HQ**.

IMPORTANT: The speed limit throughout the park is 20kmh at all times. Be mindful that other visitors are attending events on different sites.



PARKING: (red area) will be located on the open area to the right of HQ. Please follow the signs or park as directed in orderly rows starting along the tree line.

CAMPING: (yellow area) is located just beyond the parking area and is a mix of open and shade. There is power located inside HQ and a pole to the west of HQ. Toilets and showers are also located here.

SPECTATOR: (green area) is the best place to watch people finish hole 18 and is where the award ceremonies will take place.

EVENT SCHEDULE

FRIDAY 17TH JANUARY

10am: Main gate access code is activated. Enter the code 847468 then # to open the boom gate. Drive all the way to the end to site 5.

The course is open for practise.

Registration is open at **HQ** next to the kitchen/dining area. Collect your player's pack.

8pm: Course is closed for practise

8:15pm: Online Player's Meeting

10pm: Main gate is locked for the night and access into/out of the park is restricted.

SATURDAY 18TH JANUARY

6:30am: Main gate access is activated. Use the instructions above to enter the site. The course is open for practise.

8am: The course is closed for practise.

9am: **ROUND 1** begins. All players are asked to check in at Hole 1 no less than 15 minutes prior to their scheduled tee time.

Divisions will roughly tee off in the following order: FA4, FA2, FA40, FA1, FPO, MJ15, MA4, MA50, MA3, MA2, MA40, MA1, MP40, MPOA

BBQ will be running only on Saturday. Please bring cash (preferred) for food and drink.

After 1pm: Disc dyeing workshop at HQ. Please register here https://wizdisc.org/disc_dyeing/

5:30pm onwards: DINNER booked for 40 people at the Appin Hotel.

10pm: Main gate is locked for the night and access into/out of the park is restricted.

SUNDAY 19TH JANUARY

8:30am: ROUND 2 begins.

Prize ceremonies will occur in the spectator area near hole 18 as the last card of each division is completed. If a play-off is required, please check in with the TD at Tee 1. The play-off loop is hole 18 on repeat.

IMPORTANT INFO

WARM UP:

There is no throwing warm up area at the course apart from nets and putting baskets. There are sports fields at Appin.

SCORING:

Access Code for PDGA Scoring: appin2560. Two players on each card will be required to score on pdga.com/score

EMERGENCIES+WEATHER:

A First-Aid Kit will be stored at HQ. We will be following ADG's Bad Weather Guidelines regarding weather.

Rhys TD: 0407 965 919

From 12:30pm onwards, Andy Assistant TD: 0413 451 964

OUT-OF-BOUNDS:

Flags will be marking the OB lines around the fairways. There will be one every 10m. If flags are missing due to wind or any other reason, please use string line as OB marker.

Some roads will marked as OB on tee sign but will be unmarked on the ground. Any disc that lands on an unmarked road will be OB if it is fully surrounded by asphalt. Gravel on the side of the road will be inbounds. The disc will still be OB even if there are long grass runners, the road OB will be treated as if it is water surrounding the disc. Please see reference photo of an OB disc.



SPECIAL THANKS:

Special thanks to all those who helped getting this event underway.

Shoutout to Andrew Wisniewski, Andy Simpson, Liam Aungle, Jeff Helbren, John-Henry Pajak, and Mathew Craig for volunteering a large amount of time. Thank you to all those in advance who will set up on Thursday and pack up on Sunday.

MORE INFO

TEE PADS

At most holes there will be a choice of teeing off on synthetic grass/carpet or the natural ground. The width of the whole tee will be marked with yellow whiskers.

DIVISIONS

DIVISIONS	LAYOUT	TEE SIGN
MPO MP40 MA1 MA2 MA40	ADVANCED	BLACK T
FPO MA3 MA4 MA50 MJ15 FA1 FA2 FA4 FA40	INTERMEDIATE	BLUE

Note that wherever Advanced and Intermediate share the same tee it is displayed as black/blue on the tee sign.

^{*} Make sure you are teeing off at the correct tee location for your division.









ADVANCED and INTERMEDIATE play from the same tee.

There are no OBs or Mandos.







PAR
PAR
191
METRES

RULES & NOTES

ADVANCED plays from the black tee.

Must pass left of the Mando.

Drop zone is at the blue tee.

Spotter required for left side rough.













INTERMEDIATE plays from blue tee.

There are no OBs or Mandos.







ADVANCED

PAR



METRES

RULES & NOTES

ADVANCED plays from black tee.

There are no OBs or Mandos.













87METRES

RULES & NOTES

INTERMEDIATE plays from blue tee.

There are no OBs or Mandos.







PAR
PAR
115
METRES

RULES & NOTES

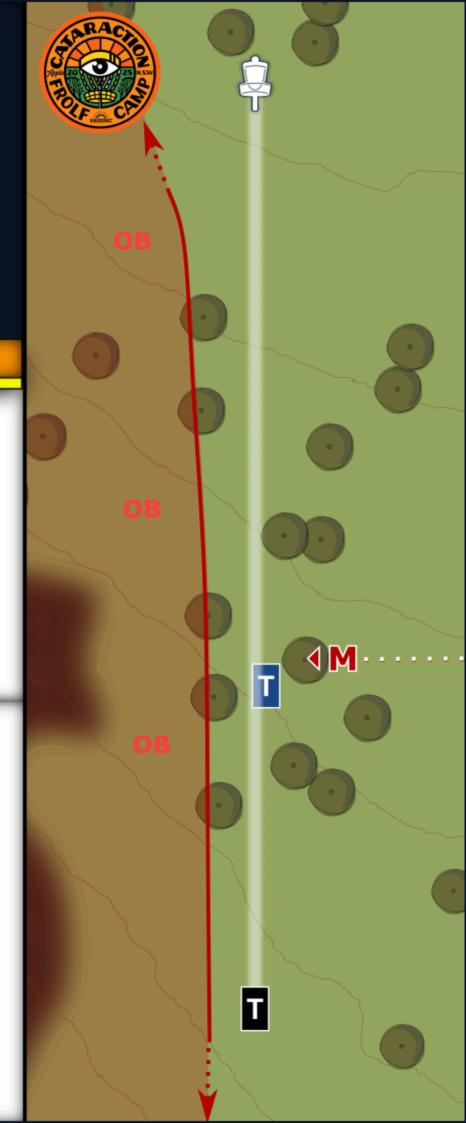
ADVANCED plays from black tee.

The tree line on the left is OB.

Must pass left of the Mando.

Drop zone is at the blue tee.







INTERMEDIATE

PAR



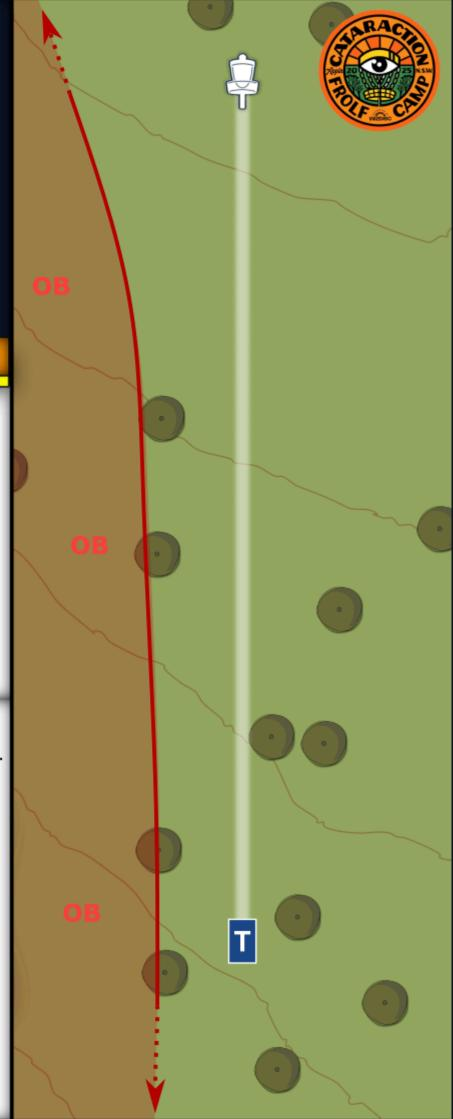
83 METRES

RULES & NOTES

INTERMEDIATE plays from blue tee.

The tree line on the left is OB.







RULES & NOTES

ADVANCED and INTERMEDIATE play from the same tee.

The road and beyond is OB (unmarked).

Must pass left of the Mando.

Drop zone is at the DZ.







RULES & NOTES

ADVANCED and INTERMEDIATE play from the same tee.

Must pass left of the Mando.

Missing the Mando requires a re-tee.





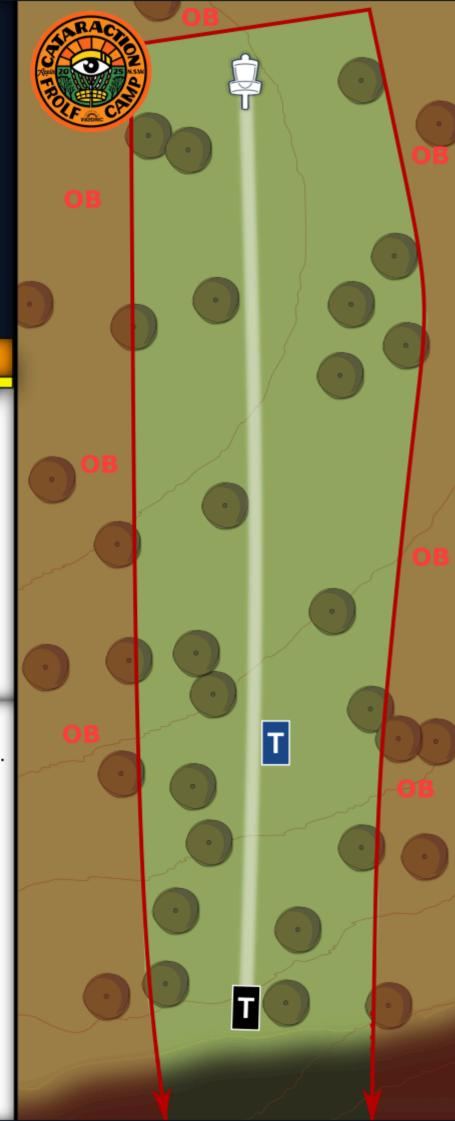




ADVANCED plays from the black tee.

OB surrounds the fairway.









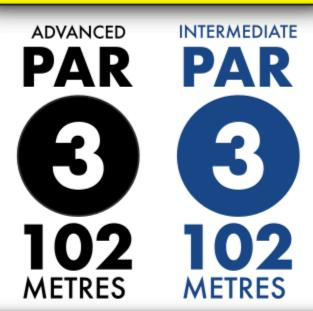
INTERMEDIATE plays from blue tee.

OB surrounds the fairway.









ADVANCED and INTERMEDIATE play from the same tee.

Must pass between the 2 Mandos. Missing the Mando requires a re-tee.









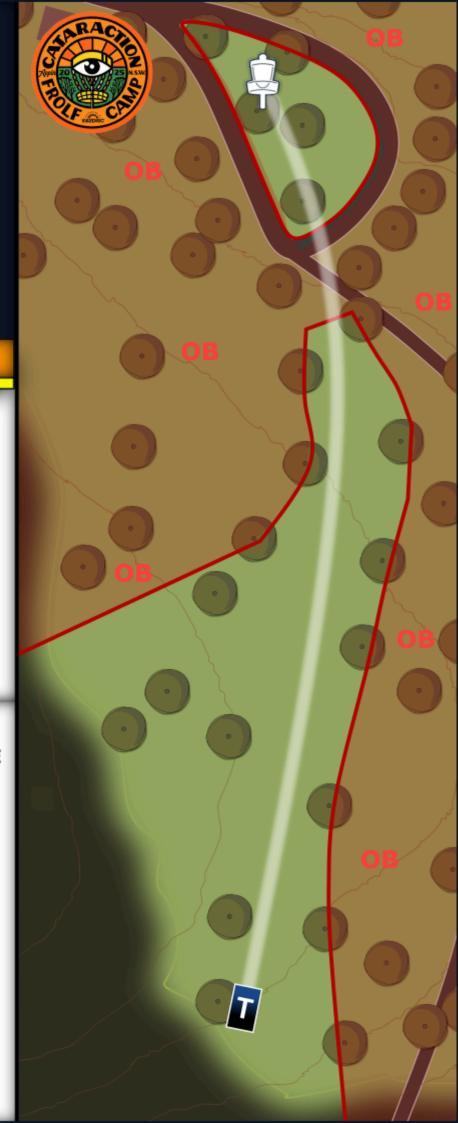
ADVANCED and INTERMEDIATE play from the same tee.

Both layouts are surrounded by OB.

The basket is on an island.

SPONSORED BY

JINDY DISC GOLF SHOP





RULES & NOTES

METRES

ADVANCED plays from the black tee.

The road and beyond is OB (unmarked).









INTERMEDIATE plays from the blue tee.

The road and beyond is OB (unmarked).







ADVANCED

PAR



208 METRES

RULES & NOTES

ADVANCED plays from the black tee.

Must pass right of the Mando.

Drop zone is at the DZ.







INTERMEDIATE



RULES & NOTES

INTERMEDIATE plays from the blue tee.

Must pass right of the Mando.

Drop zone is at the DZ.







ADVANCED

PAR



200 METRES

RULES & NOTES

ADVANCED plays from the black tee.

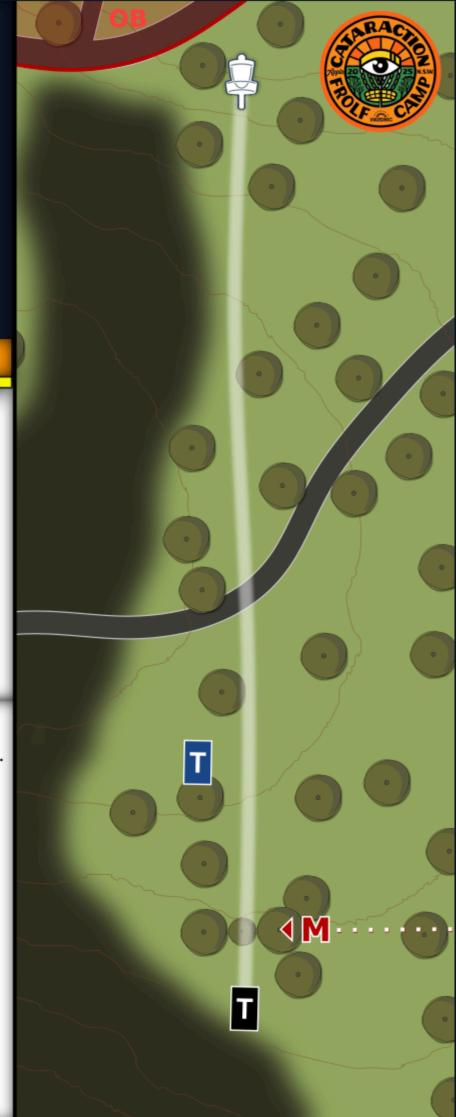
Must pass left of the Mando.

Missing the Mando revires a re-tee.

Only the road past the basket and

ly the road past the basket and beyond is OB (unmarked).







INTERMEDIATE


PAR 140

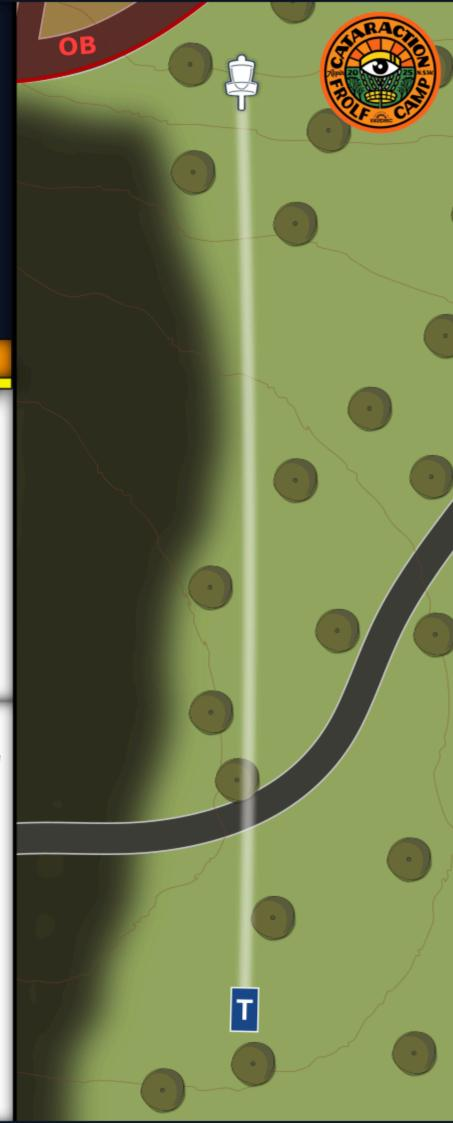
RULES & NOTES

METRES

INTERMEDIATE plays from the blue tee.

Only the road past the basket and beyond is OB (unmarked).







ADVANCED

PAR



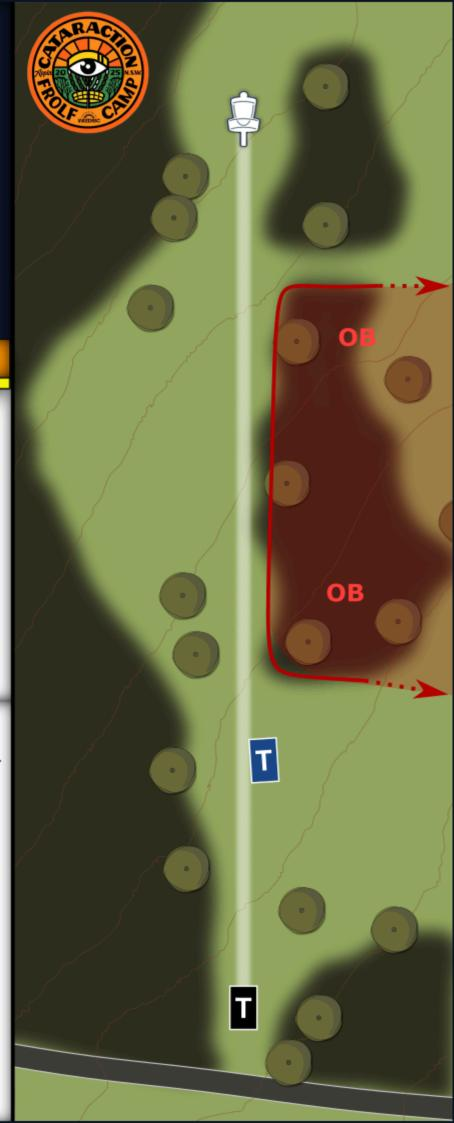
99 METRES

RULES & NOTES

ADVANCED plays from the black tee.

The tree/scrub line on the right and beyond is OB.





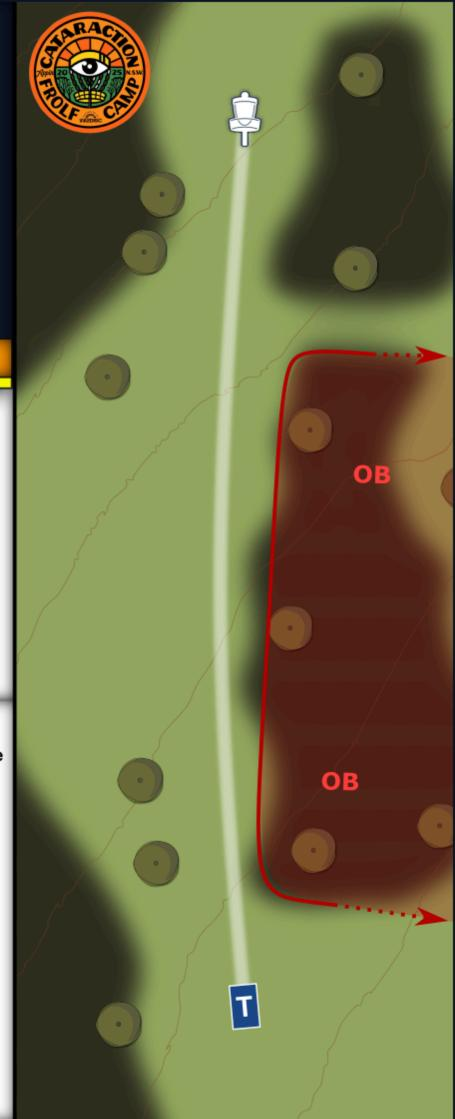




INTERMEDIATE plays from the blue tee.

The tree/scrub line on the right and beyond is OB.







PAR S

295 METRES

RULES & NOTES

ADVANCED plays from the black tee.

Must pass right of both Mandos.

1st Mando drop zone is the blue tee.

2nd drop zone is at the DZ.







INTERMEDIATE

PAR

257 METRES

RULES & NOTES

INTERMEDIATE plays from the blue tee.

Must pass right of the Mando.

Drop zone is at the DZ.







PAR
PAR
101
METRES

PAR

3
101
METRES

INTERMEDIATE

RULES & NOTES

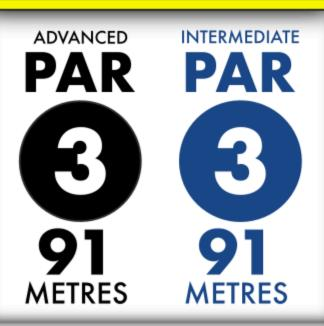
ADVANCED and INTERMEDIATE play from the same tee.

There are no OB or Mandos.





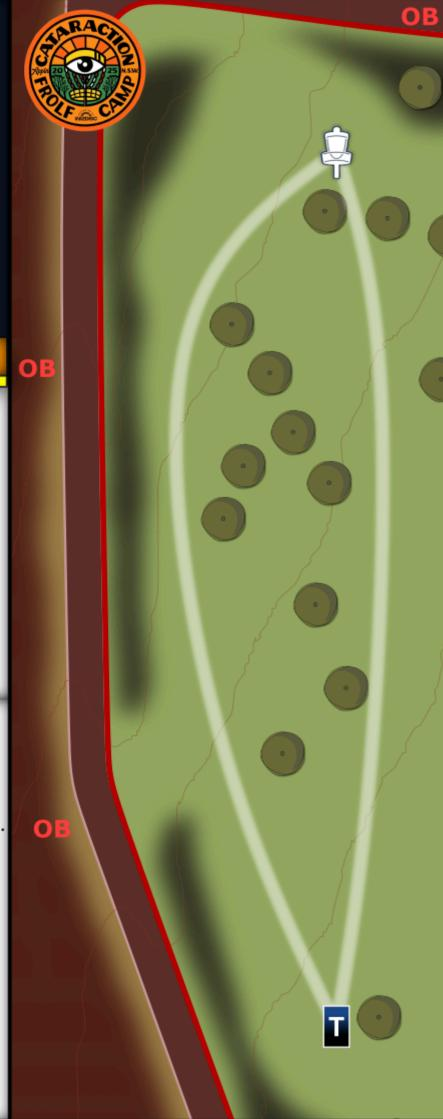




ADVANCED and INTERMEDIATE play from the same tee.

The road and beyond is OB (unmarked).









ADVANCED plays from the black tee.

Basket is on an island.

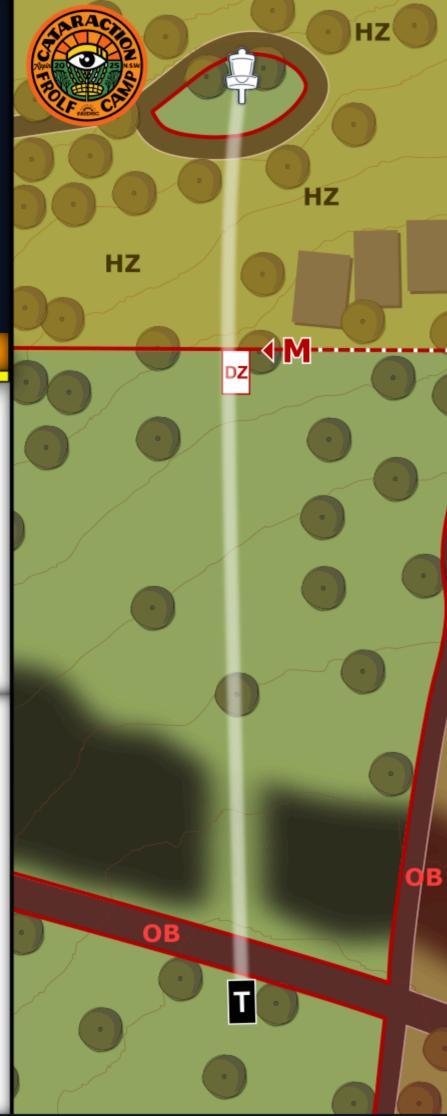
Highlighted road areas are OB (unmarked).

Must pass left of the Mando.

Drop zone is at the DZ.

Area marked as HZ is Hazard.







INTERMEDIATE

PAR



RULES & NOTES

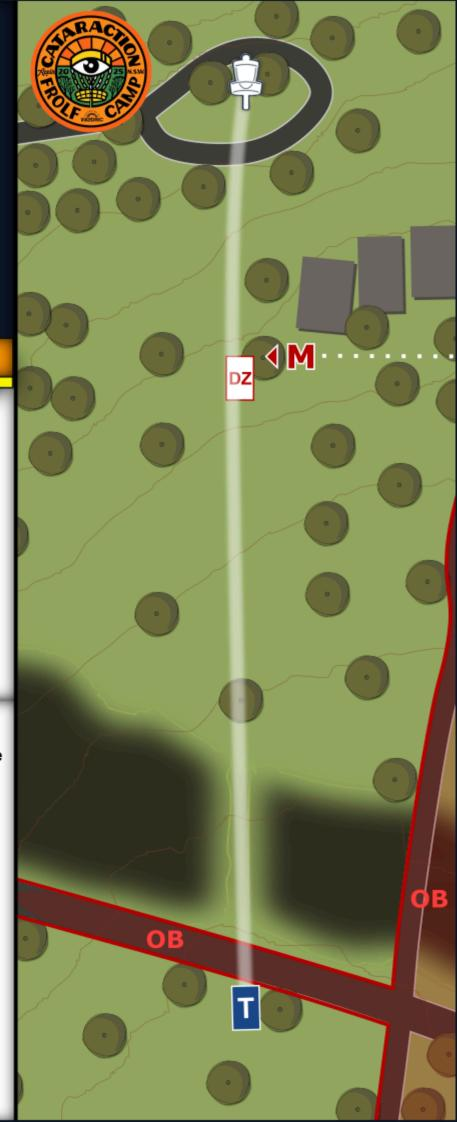
INTERMEDIATE plays from the blue tee.

Highlighted roads areas are OB.

Must pass left of the Mando.

Drop zone is at the DZ.







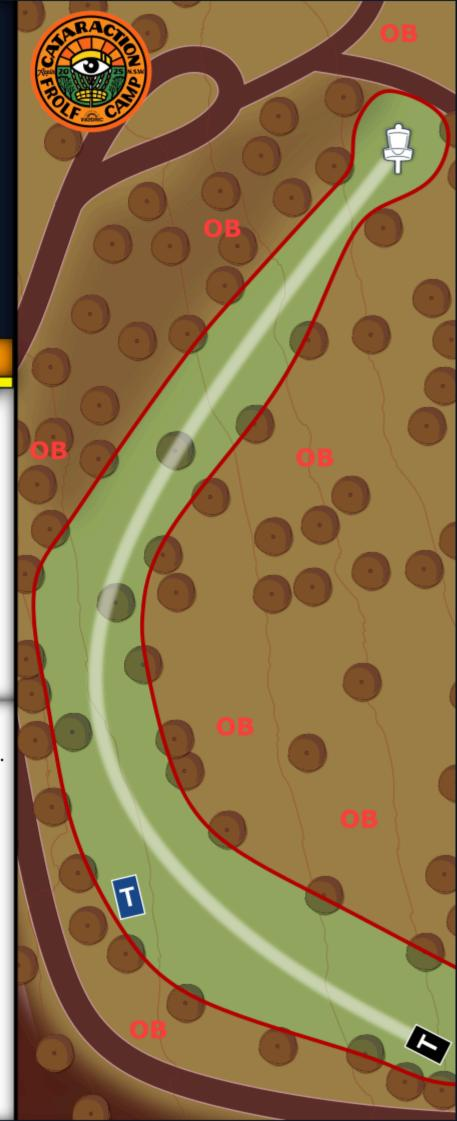
PAR
PAR
206
METRES

RULES & NOTES

ADVANCED plays from the black tee.

The fairway is surrounded by OB.







INTERMEDIATE





RULES & NOTES

INTERMEDIATE plays from the blue tee.

The fairway is surrounded by OB.



